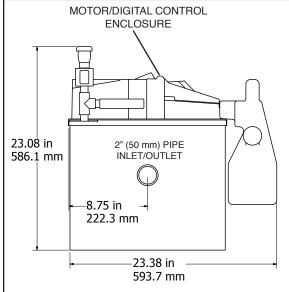
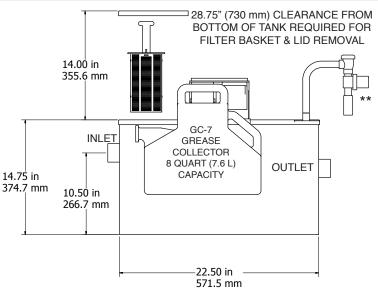


Big Dipper® IS Point Source Automatic Grease Removal Systems

W-250-AST Specifications



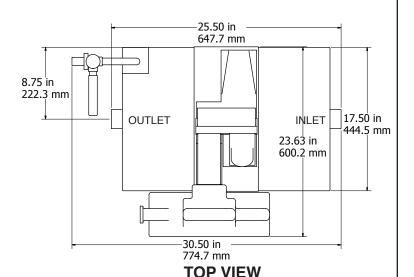


END VIEW

SIDE VIEW

FEATURES:

- · Fully automatic self cleaning cycle. Removes collected grease, oils and solids from unit without any operator assistance. Comes complete with Digital Control and Grease Collector.
- · Constructed of corrosion resistant materials suitable for installation in virtually any location. Attractive sanitary Stainless Steel exterior.
- Integrated Motor/Grease Outlet/Heater/Lid enables a fast, do-it-yourself unit operation reversal.
- Easy lift grease collector simplifies grease collection container emptying.
- Compact footprint.



TECHNICAL DATA _ Exterior: 304 Stainless Steel, Bright Finish Materials: _ Interior: Rotationally Molded Polyethylene _____ 115 VAC, 50/60 Hz, 535 Watts (4.6 Amps)* Maximum Inlet Flow Rate: __ _____ 25 GPM (1.6 l/s) Number of Skimming Wheels: _____20 Pounds (9.08 Kg) Per Hour Skimming Rate: -Grease Retention Capacity: _______ 50+ Pounds (22.7+ Kg) Eductor Pump Operation Water Requirements: ______ 50 PSI min., 5 GPM (3.45 Bar min., 0.32 l/s)

** Unit supplied with 3' (915 mm) Hose & 0.75" (19mm) GH Female Connection to Connect to Facility-Supplied Water Supply



©2015 Thermaco, Inc. • All rights reserved • Patented/Patents Pending • Specifications subject to change without notice

^{*}For Additional Electrical Configurations, see Electrical Variations section on page 2.

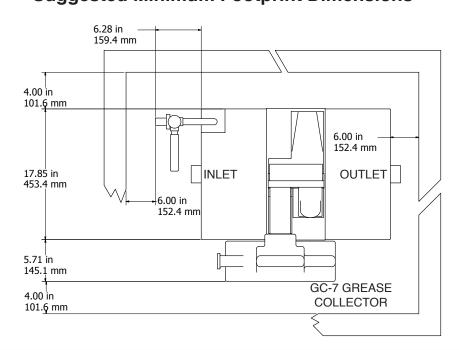


Big Dipper® IS Point Source Automatic Grease Removal Systems

W-250-AST Specifications

INSTALLATION INFORMATION

Suggested Minimum Footprint Dimensions



Requirements

Allow a minimum of 14" (356 mm) clearance from top of tank for removal of unit lid.

READ instruction manual included with system before doing anything.

Install unit allowing for the minimum clearances shown.

Provide a min. 50 PSI, 5 GPM (3.45 Bar min., 0.32 l/s) Water Supply for solids pump operation

Make sure the height above the Internal Strainer Access Cover is enough to remove the strainer.

Make piping connections with rubber "No Hub" connectors.

Keep outlet piping as straight as possible. Use only "sweep" connections.

Install vent on outlet piping.

Fill the tank with water before energizing the power to the motor and heater.

Set Programmable Digital Control for proper operating times.

<u>Do Not</u> Install "P" trap on outlet connection of tank. (Note: the unit already has an internal gas trap).

<u>Do Not</u> Reduce pipe size on outlet piping.

Job Specification:

Grease and oils separator(s) shall be Thermaco **Big Dipper** automatic grease/oil recovery system(s) with Automatic Solids Transfer as manufactured by Thermaco, Inc., Asheboro, North Carolina as noted on plans.

NOTE: Drawing for reference only. Equipment must be installed in compliance with all applicable laws, regulations and codes, including plumbing codes. Installation should be performed by a qualified plumber.

Separator Specifications:

Furnish and install _____ Thermaco **Big Dipper** Model No. W-250-AST, bright finish type 304 stainless steel exterior, rotationally molded polyethylene interior automatic self-cleaning grease and oil recovery separator(s) for floor mounted or partially recessed installation, rated at 25 gallons per minute (1.6 l/s) peak flow, 50+ pounds (22.7+ Kg) of grease capacity and including as an integral part of the unit, 1 rotating gear hydrophobic wheel assembly for automatic grease/oil removal, an integral flow control device, self-regulating enclosed electric immersion heater, a vessel vent, an integral gas trap, a digital control for programmable operation, a field reversible motor location, a field reversible grease/oil sump outlet, quick release stainless steel lid clamps, a gasketted and fully removable 304 stainless steel lid, lift-out filter basket access, an eductor transfer pump controlled by repeat cycle timer, and a separate grease and oils collection container. Eductor pump shall be supplied with 3' (915 mm) Hose & 0.75" (19 mm) GH Female Connection for attachment to facility-supplied water supply. Eductor pump shall be supplied with an approved vacuum breaker. Electric assembly shall be tested to comply with pertinent sections of the Standards for Safety ANSI/UL 73 and/or ANSI/UL 1004. Electric motor equipped with overload protection. Two (2) no-hub connectors for plumbing connection provided.

Electrical Variations:

W-250-AST: 115V 50/60Hz, 535 Watts (4.6 Amps) W-250-AST-E: 230V 50/60Hz, 535 Watts (2.3 Amps)

©2015 Thermaco, Inc. • All rights reserved • Patented/Patents Pending • Specifications subject to change without notice